Ecoflo® Biofilter

Residential Owner's Manual - Quebec

Congratulations on your purchase of an **Ecoflo® Biofilter** system from **Premier Tech Aqua (PTA)**. With the **Ecoflo® Biofilter** system, you have wisely chosen to protect your health and the environment. This manual contains the operating instructions, usage and maintenance guidelines and warranties for the **Ecoflo® Biofilter**. For additional information, please contact our Customer Service Department at **1 800 632-6356** or visit our website at **PREMIERTECHAQUA.COM**.

Operating Principle

In Québec, the wastewater systems of isolated dwellings must respect the *Regulation respecting waste water disposal systems for isolated dwellings (Q-2, r.22).* These systems treat wastewater to return it to the environment without endangering the public's health or the environment. There are three treatment levels: primary treatment, secondary or advanced secondary treatment and tertiary treatment.

Primary treatment

The primary treatment system consists of a septic tank. The septic tank clarifies wastewater by letting suspended solids settle to the bottom and retaining floating matter to avoid clogging of the secondary or advanced secondary treatment system. Every septic tank must comply with NQ Standard 3680-905 and must be equipped with an effluent filter certified under the same standard.

For more information on the operation, operating guidelines, maintenance and warranties of PTA's septic tanks and effluent filters, please refer to these products' Owner's Manuals.

Secondary or advanced secondary treatment

When the primary treatment is completed, the wastewater from the septic tank flows into the Ecoflo® Biofilter. Once in the biofilter, the water flows into a tipping bucket that spreads it alternately on the distribution plates installed on both sides of the central support. The wastewater then trickles through the natural filter media. Finally, the treated wastewater is discharged into the environment, whether by infiltration directly under the Ecoflo® Biofilter, in a absorption bed, in a watercourse provided certain conditions are met, or using a tertiary treatment system when required.

The Ecoflo® Biofilter is certified under NQ Standard 3680-910 and is an advanced secondary level treatment (Class III).

The Ecoflo[®] Biofilter's operating principle allows the system to be used continuously or intermittently without requiring any special precautions (see Operating Guidelines) or having any impact on the quality of the treatment. No action is required from the owner to start the system.

The number of Ecoflo[®] Biofilters is determined by the number of bedrooms in a home or, for any other type of building, by the total domestic wastewater flow per day. The model used depends on the available surface area, the topography of the lot, as well as the type, permeability and depth of the natural soil on the site.

Tertiary treatment

When required, the Ecoflo[®] Biofilter can be combined with a PTA disinfection filter (FDi) or UV disinfection unit (DiUV) to reduce pathogen concentrations.

The FDi and DiUV are certified under NQ Standard 3680-910 and are tertiary level treatments with disinfection (Class V).

For more information on the operation, operating guidelines, maintenance, and warranties of **PTA's FDi or DiUV**, please refer to these products' Owner's Manuals.

Ecoflo® Biofilter Models

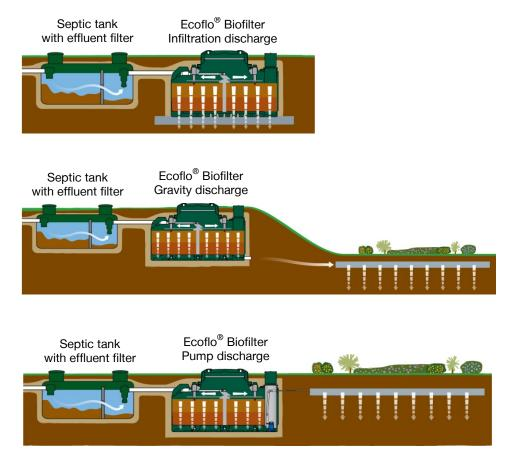
Each of the many Ecoflo[®] Biofilter models has different characteristics. The number of the Ecoflo[®] Biofilter model provides these differences, for example: **STB-570PR-DiUV**.

| STB refers to the discharge method | ST = Open bottom (infiltration discharge) | | |
|--|---|--|--|
| | STB = Watertight bottom (gravity or pump discharge) | | |
| 570 refers to the capacity | 500 = 2 bedrooms or less | | |
| | 570 = 3 bedrooms or less | | |
| | 650 = 4 bedrooms or less | | |
| | 2 Ecoflo [®] Biofilters = 6 bedrooms or less | | |
| P refers to the shell | Not mentioned = Fiberglass | | |
| | B = Concrete | | |
| | P = Polyethylene | | |
| R refers to the pump | Not mentioned = No pump | | |
| , , | R = With pump | | |
| DiUV refers to the tertiary treatment | Not mentioned = No tertiary treatment | | |
| • | FDi = Disinfection filter | | |
| | DiUV = UV disinfection unit | | |

As such, the **STB-570PR-DiUV** model refers to a polyethylene, watertight bottom Ecoflo[®] Biofilter designed for 3 bedrooms. The effluent is pumped to a UV disinfection unit.

Installation Diagrams

NOTE: The installation diagrams below show Ecoflo[®] Biofilters with polyethylene shells.



Operating Guidelines

Type of wastewater that can be treated by an Ecoflo® Biofilter:

Domestic wastewater (for example: wastewater from isolated dwellings)

It is NOT RECOMMENDED to discharge any of the following substances into the septic system:

- Water softener backwash
- Oil and grease (motor oil, cooking oil, etc.)
- Wax and resins
- Paints and solvents
- Petroleum products
- Any kind of pesticide
- Any kind of septic tank additive
- Toxic substances
- Anything not easily biodegradable (for example, coffee beans, cigarette butts, sanitary napkins, tampons, condoms, cotton swab, etc.)



AND

- NEVER open or go inside the septic tank or the Ecoflo[®] Biofilter.
- Keep all lids of the septic system accessible at all times. NEVER cover them with mulch, dirt or any permanent structure.
- Make sure all lids of the septic system are at least 50 mm (2") above the surface of the landscaped lot.
- NEVER install a riser on a polyethylene or fiberglass open bottom Ecoflo® Biofilter access.
- NEVER install more than ONE (1) RISER on a concrete or fiberglass watertight bottom Ecoflo[®] Biofilter access.
 Use only PTA products. For the fiberglass watertight bottom Ecoflo[®] Biofilter, also use the four (4) polystyrene foam provided by PTA.
- NEVER plant trees within 6 m (20') of the Ecoflo® Biofilter lid and within 2 m (6'6'') of the absorption bed.
- NEVER connect a drain pipe, roof gutter, sump pump or air conditioner drain to the septic system.
- NEVER discharge water from a spa or a pool backwash into any of the components of your septic system.
- NEVER discharge wastewater from a recreation vehicle (camping trailer, caravan, etc.) into any of the components of your septic system.
- NEVER use automatic toilet bowl cleaners.
- DO NOT let anything accumulate on top of the septic system (for example, blown snow). The overload can damage your system.

By respecting these guidelines, you contribute to the proper functioning of your septic system and help prolong the life your Ecoflo[®] Biofilter's filter media.

Owner's Responsibility

The owner must respect all existing laws and regulations regarding the system's effluent quality and its discharge into the environment. The owner of the wastewater treatment system is responsible for its installation, use and maintenance.

Keep heavy objects off your septic system

Never drive a vehicle or place objects weighing more than 225 kg (500 lb) within 5 m (16'5") of the lid of your Ecoflo[®] Biofilter. If you are planning to do some landscaping or any other type of work, **make sure you advise those involved** so they do not damage your septic system. **Do not let snow (shovelled or blown) accumulate on top of the septic system**. The overload could damage it. Mark or indicate the location of your system's components.

Ecoflo® – Owner's Manual – QC Edition: 2011-04-07

About your home

Your home must be equipped with an air vent that is in proper working order and all plumbing must comply with the applicable standards of the building code in your location. As well, as mentioned in Section 14, *Ventilation* of the *Regulation respecting waste water disposal systems for isolated dwellings (Q-2, r.22)*: any septic tank referred to in Sections 10 or 11 must be ventilated by an air duct with a diameter of at least 100 mm (4") or be connected to the air vent of the isolated dwelling being served. Premier Tech Aqua strongly recommends using a pipe with a diameter of 100 mm (4") for the air vent.

Any change in the use of your home or any modification to your Ecoflo[®] Biofilter must be authorized by the local authorities, and Premier Tech Aqua must be advised. If this requirement is not fully met, the warranty for your Ecoflo[®] Biofilter will be null and void.

Maintenance

Septic tank

Empty your septic tank regularly. This helps keep your septic system in proper working order. It is essential that you comply with the requirements for septic tank maintenance described in the *Regulation respecting waste water disposal systems for isolated dwellings (Q-2, r.22)*.

If your home is equipped with a garbage disposal or a sewage pump, we strongly recommend emptying your septic tank more frequently. Using this kind of equipment increases the amount of sludge in the septic tank.

To have a complete record of the maintenance done on your septic system, we recommend you keep the proof of maintenance (invoice) with this Owner's Manual.

IMPORTANT: Septic tanks can be emptied in several ways that can be classified into two categories: complete emptying and selective emptying. Complete emptying, which is the category usually used, consists of completely pumping the contents of the septic tank. It's easy to check if the work was properly done because the septic tank will be completely empty when the vacuum truck leaves the site. Selective emptying is divided into two subcategories: with a filter (or recycled) or without a filter. The method with a filter requires a truck that has been adapted for this type of emptying, that is, one that separates and retains the solids in the wastewater. The mechanically clarified water is then returned to the septic tank. The selective method without a filter allows the solids to settle while in the truck before the water is returned to the septic tank. As such, in an effort to ensure the Ecoflo® Biofilter continues to perform optimally, it is very important that you ensure than the water that is returned to the septic tank has been properly clarified and does not contain or contains very few suspended solids. We also recommend you call upon one of the members of the PT Aqua network of local partners. He will see to it that the work is done according to your specific needs to best protect your Ecoflo® system.

Effluent filter

Under normal usage conditions, as described in this manual, Premier Tech Aqua's effluent filter, the EFT-080 (or any other equivalent certified model) should operate efficiently for many years. It must be cleaned every time the septic tank is emptied, as established or recommended by local authorities.

Ecoflo® Biofilter

As stipulated in Section 3.3. Maintenance contract: and Section 87.10. Installation, use and maintenance: of the *Regulation respecting waste water disposal systems for isolated dwellings (Q-2, r.22),* "The owner of a treatment system referred to in sections 11.1, 16.1, 87.7 or 87.13 must have a binding contract with the system manufacturer, the manufacturer's representative or a qualified third person in which it is stipulated that minimum annual maintenance will be performed on the system." "The owner of the system must deposit a copy of the contract with the local municipality in which the isolated dwelling or the other building served by the treatment system is situated" and "Every advanced secondary treatment system must be installed, used and maintained in accordance with the manufacturer's manuals."

Annual maintenance is important to the proper functioning of your **Ecoflo® Biofilter** and essential to maintain its warranty. Therefore, your Biofilter must be serviced annually for the duration of its useful life.

The maintenance of your Ecoflo[®] Biofilter is done by our local PT Aqua partner network. This service includes a visual inspection of all components and a verification of the operation and maintenance of the filter media. For maintenance purposes and to replace the filter media, you must ensure that your system's lid is easily accessible. Never cover or bury the lid of the Ecoflo[®] Biofilter. After each inspection, you will be given a maintenance record. Keep it with this manual in a safe place.

At the end of its ten (10) years of useful life, the filter media is analyzed by one of our authorized agents. If the filter media has not been abused and the usage guidelines have been respected, the filter media might not have to be replaced and can be used for an additional year. However, your Ecoflo® Biofilter's filter media must be replaced before the system's purification capacity begins to deteriorate The filter media is easily pumped out using a truck adapted to empty septic tanks. The new filter media is then installed by an authorized agent.



To know more about the maintenance of your Ecoflo[®] Biofilter, refer to your Maintenance Agreement. If you need help or more information, please call our Customer Service Department at **1 800 632-6356** or visit our website at **PREMIERTECHAQUA.COM**.

Ecoflo® Biofilter with Pump

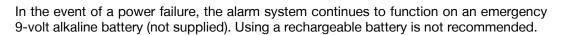
Some Ecoflo® Biofilters are equipped with a pumping station that directs the treated effluent to an appropriate disposal method (absorption bed, watercourse or tertiary treatment unit) in accordance with existing regulations. The electro-mechanical components are included in this system. Here are some of the details.

Visual and audio alarm system

The pumping station is equipped with a high-water-level float connected to an alarm system. This alarm system must be installed inside the residence (home) so it can be heard when it is activated. The following information describes how this system works.

A red indicator lights up when the water level in the Ecoflo[®] Biofilter is unusually high. If an alarm is activated, contact **Premier Tech Aqua's** After-Sales Service Department because the incident has to be checked. To silence the alarm, press the "**SILENCE**" button.

The "TEST" button lets you check if the alarm system is working properly. During a test, the red indicator should light up and an audio alarm should be heard.





NOTE: Replace the emergency battery every 12 months, each time the alarm is activated or whenever there is a power failure. If the battery is weak, the system will beep once every minute. When this occurs, replace the battery immediately.

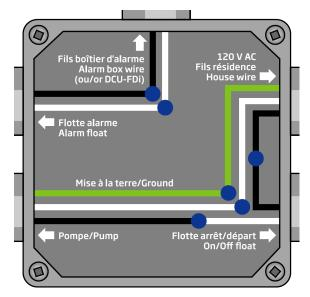
To replace the 9-volt battery:

- Disconnect the alarm box and remove it from the wall (the battery must be inserted on the side of the box).
- Open the cover of the 9-volt battery compartment and replace the battery with a 9-volt alkaline battery.
- Close the cover, reinstall the box on the wall and reconnect it.
- If the alarm is activated, press the "RESET/TEST" button to initialize it.

Electrical connections

All electrical connections must be done by a **certified electrician** and using seal connectors is mandatory. Premier Tech Aqua recommends installing the power box on top of the pumping station's insulating board to avoid problems with humidity.

Use two (2) separate circuit-breakers, one to operate the pump and the other to connect the alarm box. Do not connect anything else to these circuit-breakers (for example, a household appliance). They must be used exclusively for the pump and the alarm box.



What to do in case of...

Flooding

Certain sites are prone to flooding or to rises in groundwater levels. This can lead to a malfunction in your septic system or alter the performance of your Ecoflo[®] Biofilter. If this happens, contact Premier Tech Aqua's After-Sales Service Department.

Backflow

Backflow rarely occurs. But if it does happen, the septic tank is usually the cause. Your septic tank installer or septic tank pumper can generally take care of the situation.

Odours

All septic systems are apt to generate gases and odours. The position of the air vent, as well as other factors unrelated to the Ecoflo[®] Biofilter itself, can prevent septic gases from dispersing properly and lead to odours. If this happens, contact Premier Tech Aqua After-Sales Service Department to help resolved the problem.

IF YOU HAVE ANY QUESTIONS OR COMMENTS, DO NOT HESITATE TO CONTACT OUR CUSTOMER SERVICE DEPARTMENT AT 1 800 632-6356



1800 632-6356 ■ 418 862-6642 pta@premiertech.com PREMIERTECHAQUA.COM The information contained in this document is based upon the latest information available at the time of publication and is designed to provide you with a general introduction to our products. We make no warranties or representations as to its accuracy. We are continually updating and improving our products and reserve the right to amend, discontinue, alter or change specifications and prices without prior notice. Ecoflo® is a brand of Premier Tech Ltd. The Ecoflo® Biofilter is protected under patents: Canada 2 149 202, 2 022 097 and 2 499 637, USA 5 618 414, 5 206 206, 7 097 768 and 7 790 035 and Europe 0 836 585 and 1 539 325.

© Premier Tech Ltd, 2011

Certificate of Warranty for Ecoflo® Biofilters

1. PREAMBLE

Premier Tech Technologies Ltd. (hereinafter called "Premier Tech") is proud to provide its customers with an exclusive wastewater treatment system guaranteed by an innovative Warranty.

For the application and interpretation of this Warranty, "Customer" shall mean the person who has purchased an Ecoflo® Biofilter (with or without disinfection tertiary treatment) (hereinafter called "Initial Purchaser"), for a residential installation, as well as any subsequent purchaser (hereinafter called "Subsequent Purchaser(s)"), in accordance with the provisions of Section 8 of this Warranty. "Successor(s)" shall mean any other person entitled to exercise the same rights as the Customer under the law.

2. NATURE OF THE WARRANTY

2.1. Ecoflo® Biofilter

Premier Tech warrants to the Customer that the filter media of the Ecoflo® Biofilter shall function properly for a period of ten (10) years from the date of purchase by the Initial Purchaser (proof of purchase required) provided the septic tank installed upstream from the Ecoflo® Biofilter is equipped with an effluent filter.

Premier Tech also warrants the shell and other components of the Ecoflo® Biofilter, except for the components described in Section 2.2 below, against any manufacturing defect for a period of twenty (20) years from the date of purchase by the Initial Purchaser (proof of purchase required).

2.2. Pump, floats and alarm box

The pump, floats and alarm box included with the Ecoflo® Biofilter are guaranteed for two (2) years (parts and labour), from the date of purchase by the Initial Purchaser (proof of purchase required). Premier Tech's conventional Warranty is expressly limited to the text of this Certificate and valid provided the Ecoflo® Biofilter was installed in accordance with applicable regulations and with the manufacturer's recommendations.

3. NOTICE

For this Warranty to be valid, the Customer must notify Premier Tech in writing immediately upon the appearance of any indication of an anomaly or irregularity in the Ecoflo® Biofilter.

Such notice shall be mailed to Premier Tech Head Office at 1, avenue Premier, Rivière-du-Loup, Québec, G5R 6C1, CANADA or by facsimile at (418) 862-6642.

Upon receipt of this notice, Premier Tech shall examine the situation and, if necessary, take appropriate corrective measures in accordance with the terms of this Warranty.

4. GENERAL EXCLUSIONS

The following damages or problems are excluded from the warranty:

- (a) Any damage or problem caused by a fortuitous event or "force majeure," such as, without limiting the generality of the foregoing, an earthquake, a flood, frost, hurricane, landslide, explosion or dynamiting;
- (b) Any damage or problem caused by the fault or act of a third party including, without limiting the generality of the foregoing, the execution of landscaping work;

- (c) Any damage or problem arising from a defective installation carried out by a person trained by Premier Tech, or any installation, modification, correction or addition carried out by a person not trained by Premier Tech;
- (d) Any damage or problem arising from any installation, modification, correction or addition to the treatment system carried out after installation of the Ecoflo[®] Biofilter without prior written approval from Premier Tech;
- (e) Any damage or problem caused by the use of a septic tank that does not comply with the applicable regulations and/or with Premier Tech's specifications, as described in the Owner's Manual:
- (f) Any damage or problem, if it is shown that the usage of the Ecoflo[®] Biofilter was not in accordance with the instructions and guidelines described in the Owner's Manual:
- (g) Any damage or problem, if the maintenance of the Ecoflo® Biofilter was not carried out by a person authorized by Premier Tech, in accordance with the Maintenance Agreement;
- (h) Any damage or problem caused by an omission or act of the Customer or the Customer's Successors including, without limiting the generality of the foregoing, refusal to allow access to the system for maintenance;
- (i) Any damage or problem, if it is found that the Customer or the Customer's Successors have modified or changed the use of the property serviced by the Ecoflo[®] Biofilter resulting in the alteration of the nature or quality of wastewater being treated and/or that constitutes a violation of the applicable regulations;
- (j) Any damage or problem caused by and/or resulting from the work carried out to access to the Ecoflo® Biofilter, including, without limiting the generality of the foregoing, excavation, snow removal or demolition;
- (k) Any damage or problem resulting from condition of the site or of the soil and not reported or not properly reported to Premier Tech by the Customer or the person undertaking the site investigation.

5. PARTICULAR EXCLUSIONS

It is further expressly understood that the Customer may not carry out or cause to be carried out any repair or verification of the Ecoflo® Biofilter sold to him, or attempt to carry out any work or to apply any corrective measures whatsoever to said work, before notifying Premier Tech in accordance with the provisions of Section 3 of this Warranty and before Premier Tech has visited the site, within a reasonable time following receipt of said notice, to assess the situation.

If the Customer carries out or causes to be carried out repairs, or attempts to repair or to apply corrective measures of any kind whatsoever to the Ecoflo® Biofilter sold to him without prior authorization by Premier Tech, this Warranty shall be considered null and void and Premier Tech shall be considered completely discharged from any and all of its obligations under this Warranty.

Certificate of Warranty for Ecoflo® Biofilters

6. INDEMNITIES AND DAMAGES

Subject to the application of the provisions and exclusions provided for in this Warranty, Premier Tech's liability and obligations regarding any corrective measure carried out or any attempt to correct an indicated problem shall be limited to replacing the filter media and/or one or several components of the Ecoflo® Biofilter and to supplying the required labour, if applicable.

7. LIMITATION OF LIABILITY

Premier Tech's compensation or indemnification obligation shall be limited to the provisions of Section 6 of this Certificate of Warranty and Premier Tech shall not be held liable for any other damage or loss that may have been suffered or incurred by the Customer or any third party in connection with the Ecoflo® Biofilter.

8. TRANSFER OF OWNERSHIP

In the event of transfer of ownership, sale, assignment or disposal in any way whatsoever of the Customer's property to a third party, this Warranty shall continue to apply if and only if the Subsequent Purchaser or the Successor confirms, by forwarding the attached "Notice of New Property Owner" to Premier Tech within a reasonable delay, that he/she is the new owner of the property, he/she understands and is aware of the content of this Certificate of Warranty and accepts its terms and conditions.

The person who proceeds with the transfer, sale, assignment or disposal of any way whatsoever of the property undertakes to hand over to the Subsequent Purchaser or the Successor the Certificate of Warranty provided upon completion of the work, as well as the Owner's Manual and, if applicable, the Maintenance and Environmental Monitoring Program for the Ecoflo® Biofilter. Failure to abide by the terms and conditions of Section 8 of this Certificate of Warranty may, at Premier Tech's discretion, render it invalid or to be rejected.

9. INSPECTION

The Customer and/or the Customer's Successors shall allow Premier Tech or its duly authorized representatives to carry out all necessary monitoring and inspections, as required, for implementation of this Warranty.

If the Customer and/or the Customer's Successors notify Premier Tech of an alleged defect or malfunction of the Ecoflo[®] Biofilter and that, after inspection, it is found that no such defect or malfunction exists, or, that such defect or malfunction is excluded from or does not apply to the Warranty, a minimum charge of \$150.00 plus direct expenses shall be paid by the Customer and/or the Customer's Successors for the cost of the inspection.

10. INTERPRETATION

The terms and conditions of this Warranty shall be interpreted according to and governed by the provisions of this Warranty and the legislation in effect in the Province of Quebec.

11. PRIORITY OF THE CERTIFICATE OF WARRANTY

This Warranty supersedes any contract or understanding, written or verbal, entered into between the Customer and Premier Tech. In the event of contradiction between this Warranty and any other documents and/or contracts entered into between the Customer and Premier Tech, this Warranty shall prevail.

12. PURCHASERS AND SUCCESSORS

Subject to the provisions of this Warranty and especially those of Section 8, this Warranty shall continue to be valid for Subsequent Purchasers and Successors and shall continue to have full effect until the end of the agreed Warranty period provided for in Section 2 of this Certificate.

| Notice of New Property Owner | | | | |
|--|--------------------|--|--|--|
| Send a copy to Premier Tech Aqu | a. | | | |
| Name of previous owner: | | _ | | |
| I, the undersigned, | hereby decl | are that I have acquired the property located at | | |
| Civic Number Street | City | Province or State | | |
| ZIP or Postal Code | () Phone number | | | |
| I have read and I understand the warranty provided by Premier Tech Technologies Ltd for the Ecoflo [®] Biofilter. I wish to benefit from this warranty for the remaining period, if any, and from the date of the transfer of ownership, that is, I accept to be bound by this warranty and by any and all of the clauses, undertakings and conditions set forth therein. I have had the opportunity to examine the Ecoflo [®] Biofilter and declare myself satisfied with it at the time of this transfer. I ask Premier Tech Technologies Ltd. to take note of this transfer of ownership. | | | | |
| Signature: | Date: | | | |
| Name of new owner:(please print) | | | | |
| Language preference: ☐ English ☐ Fren | nch New owner's e | -mail address: | | |