

Guide for professionals



People and Technologies making a difference

Premier Tech brings to life products that help feed, protect, and improve our world.

- World Headquarters in Québec
- family business
- founded in 1923
- 5,000 team members in 28 countries
- 47 factories in 16 countries



Through its Water and Environment business group, Premier Tech designs and manufactures sustainable local solutions for:

Wastewater treatment

Residential







Rainwater harvesting



Together, we make green technologies accessible and continuously innovate to create solutions that last.

Ecoflo is how we make a sustainable difference. Together.

Choose the Ecoflo biofilter to protect your client's property with the septic system with the lowest carbon footprint.



THE #1 CHOICE IN QUÉBEC SINCE 1995!

VISIT OUR WEBSITE



QUICK INSTALLATION

- ready-to-use models
- easy-to-follow instructions
- can be installed in only one day

> MODELS FOR ANY SITE

- options for all soil conditions
- pumped or gravity discharge
- · compact models

> PRODUCT AVAILABILITY

- 40 depots across Québec
- quality-controlled inventory
- reliable order tracking

> 10-YEAR TOTAL WARRANTY

- all treatment-related parts and labour
- proper functioning of the filtering medium and its treatment performance
- no clogging or excess sludge

> OUTPERFORMS STANDARDS

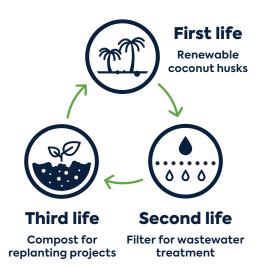
Parameter	Doguiromont*	lter effluent	
Parameter	Requirement*	100% coco filter†	Coco and peat filter
CBOD₅	≤ 15 mg/L	2 mg/L	2 mg/L
TSS	≤ 15 mg/L	2 mg/L	2 mg/L
Fecal coliforms	≤ 50,000 CFU/100 mL	350 CFU/100 mL	1,250 CFU/100 mL

^{* 30-}day average.

 $^{^{\}dagger}$ Per system certification, installation includes a Premier Tech compact sand filter.

Ecoflo advantages for your clients

NATURAL, RENEWABLE, COMPOSTABLE FILTER



INSTALLED FOR LIFE

- easy installation
- never needs to be moved or replaced
- never damages your client's landscaping

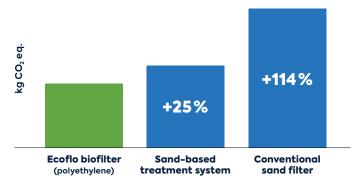
PEACE-OF-MIND PERFORMANCE

- energy-free treatment
- 24/7 autonomous operation
- never clogs soil or contaminates property
- worry-free warranty

LOWEST CARBON FOOTPRINT

From production and shipping to installation, maintenance, and usage, the Ecoflo biofilter has the lowest carbon footprint of any product on the market.

Total after 50-year life cycle



Notes

- Based on analysis of septic installations in Québec.
- Systems installed in very low permeability soil and rated for three bedrooms.
- Distances between installations and required materials assumed to be 60 km for filtration sand and stone, 33 km for backfill.
- Ecoflo biofilter installations include a compact sand filter.

BEST LONG-TERM INVESTMENT

- maintains the selling value of your client's property
- no energy bills for wastewater treatment
- no high-priced repairs or hidden costs
- no full-system replacements



A product supported by the manufacturer

START-UP VISIT

We visit new owners on site to teach them how the Ecoflo biofilter works.

PREVENTIVE MAINTENANCE

- network of annually trained local professionals
- optimizes system operations and maximizes the lifespan of the filter
- mandatory in Québec

FILTER REPLACEMENT

- guarantees the system's treatment performance for life
- new filtering medium comes with a 10-year warranty
- takes just a few hours
- never damages your client's landscaping





2022 AVERAGE COSTS

Service	Cost
Ecoflo biofilter maintenance	\$122*
Ecoflo biofilter with passive disinfection filter (FDi) maintenance	\$151*
Phosphorus removal (DpEC) with Premier Tech sand filter maintenance	\$289*
Ecoflo biofilter with UV disinfection (DiUV) maintenance	\$534*
Ecoflo biofilter filter replacement	\$2,024 [†]

 $^{^{\}star}$ Includes \$10 rebate offered with automatic contract renewals completed before January 1.

 $^{^{\}scriptscriptstyle \dagger}$ Ecoflo biofilter model 6.5 used as reference. Prices may vary.



Premier Tech's 360° support

Since 1995, professionals have been the heart of our business.

IMMEDIATE ASSISTANCE

Experts available Monday to Friday to answer your field questions.



IN-PERSON FIELD SUPPORT

Experts go on site when challenges cannot be resolved with a video call.



ACCESSIBLE TRAINING

Online training programs make your installations as simple as possible.





FULL CUSTOMER SUPPORT

Teams directly assist customers, so you can concentrate on your work.





PARTS AVAILABLE ONLINE

With our online store, parts are available as soon as possible for your clients.



AFTER-SALES SERVICE FROM THE MANUFACTURER

Largest network of local partners to maintain systems and honour warranties.



PRO SPACE

Quickly find all the documents you need in one place.

10 YEAR WARRANTY

MOST COMPLETE WARRANTY IN THE INDUSTRY

Since 1995, we have proudly developed sustainable products with warranties that are clear and complete.

Polyethylene

100% coco filter

Solution for:

- 1 to 6 bedrooms
- simple and quick installations
- sites with limited space

Advantages:

- primary treatment tank and biofilter installed with one excavation*
- compact and lightweight*
- ready to use
- install in up to 600 mm (2') of groundwater (pumped models 2.8 to 4.1 only)
- one additional riser of 150 mm (6") allowed (models 2.8 to 4.1 only)



Concrete

100% coco filter

Solution for:

- 1 to 6 bedrooms
- any soil type
- all water tables

Advantages:

- high-strength tank
- ready to use (except models 6.5 and 8.4)
- install in groundwater up to the inlet pipe (pumped models only)
- one riser of 200 mm (8") allowed



ECOFLO®

Coco and peat options

POLYETHYLENE

Solution for:

- 1 to 4 bedrooms
- sites with limited space

Refer to page 24 for technical information.

Advantages:

- compact and lightweight
- ready to use
- possibility to discharge into a watercourse



CONCRETE

Solution for:

- 1 to 5 bedrooms
- any soil type
- all water tables

Refer to page 26 for technical information.

Advantages:

- high-strength tank
- possibility to discharge into a watercourse
- gravity or pumped discharge
- install in groundwater up to the inlet pipe (pumped models only)
- one riser of 200 mm (8") allowed



FIBREGLASS

Solution for:

- 1 to 4 bedrooms
- sites with limited space
- gravity installations

Refer to page 27 for technical information.

Advantages:

- dispersal bed directly under the tank
- compact and lightweight
- never needs electricity

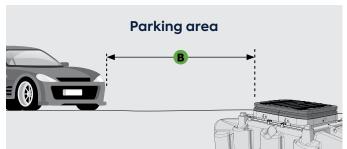


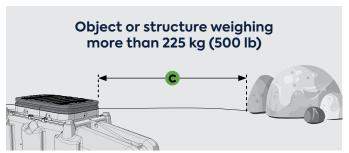
Recommended distances

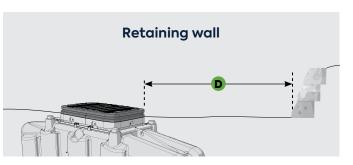
Installations must respect the distances in sections 7.1 and 7.2 of Q-2, r. 22. We also recommend the distances indicated in the table below. Failure to abide by these guidelines may void the warranty of the installation.

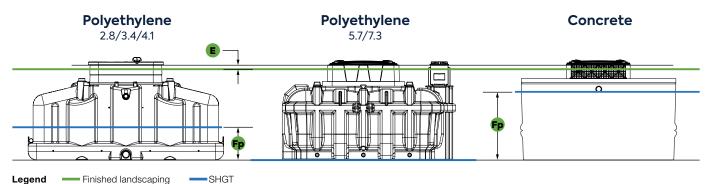
Reference points	Polyethylene 2.8/3.4/4.1	Polyethylene 5.7/7.3	Concrete	Fibreglass		
Base of excess backfill, slopes, or embankments vs. biofilter lid	4 m	4 m (13')		4 m (13')		5 m (16')
Parking area vs. biofilter lid	4 m	(13')	2 m (6' 6")	5 m (16')		
Object or structure weighing more that 225 kg (500 lb) vs. biofilter lid	4 m	4 m (13')		4 m (13') 2 m (6' 6'		5 m (16')
Retaining wall vs. biofilter lid	4 m	4 m (13')		5 m (16')		
Finished landscaping vs. base of biofilter lid		50 mm (2")				
Tree vs. biofilter lid	— 3 m (10			3 m (10')		
Seasonal high groundwater table (SHGT) vs. base of gravity-discharge unit	Do not install in groundwater					
Seasonal high groundwater table (SHGT) vs. base of pumped-discharge unit	600 mm (2')	Do not install in groundwater	Up to bottom of inlet pipe	Do not install in groundwater		









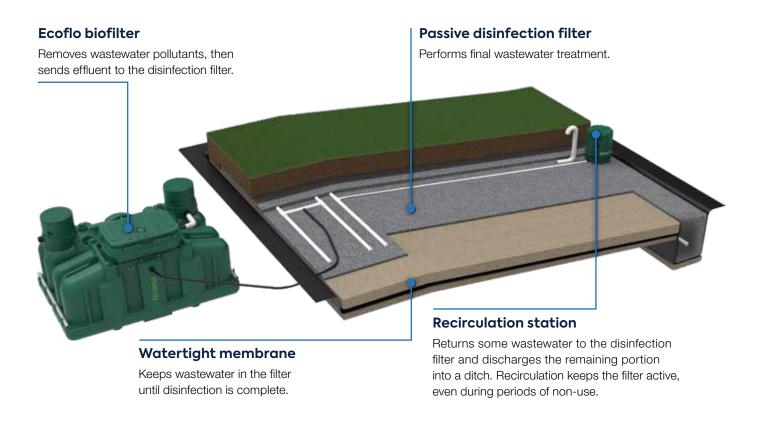


Passive disinfecton filter (FDi)



Filtering sand

Installed downstream from the Ecoflo biofilter, our disinfection filter provides final wastewater treatment for properties with impermeable soil.



LOW OPERATING COSTS

The passive disinfection filter uses a recirculation pump that consumes less than \$3 worth of energy per year.

PASSIVE AND DEPENDABLE TREATMENT

The system works autonomously 24/7 to give your clients peace of mind.

TREATMENT PERFORMANCE (BNQ)

Parameter	Doguiromont*	Ecoflo biofilter effluent with passive disinfection filter			
Parameter	Requirement*	100% coco filter	Coco and peat filter		
CBOD ₅	≤ 15 mg/L	2 mg/L	2 mg/L		
TSS	≤ 15 mg/L	1 mg/L	2 mg/L		
Fecal coliforms	≤ 200 CFU/100 mL	3 CFU/100 mL	9 CFU/100 mL		

^{* 30-}day average.

Integrated UV disinfection (DiUV)



Parts and labour

Our integrated DiUV option reliably kills wastewater pathogens, so you can safely send wastewater into a watercourse or ditch.

Wi-Fi system

Sends us instant alerts, so we can help your client protect their investment and the environment. If there is a problem, a service team will follow up on it.

Improved design

Strong, reliable parts ensure easy operation and maintenance.

New UV lamp

Maximizes flow while lowering energy consumption.

Integrated pump

Discharges treated wastewater in any site conditions and keeps ditch water out of the treatment unit.

READY TO INSTALL

We make installation fast and simple by pre-assembling and pre-wiring our UV disinfection units.

SOLUTIONS FOR ANY SITE

UV disinfection can be integrated in many polyethylene and concrete Ecoflo biofilter models for up to six bedrooms. It is also available in a separate tank.

TREATMENT PERFORMANCE (BNQ)

Davameter Deguirement*		Ecoflo biofilter effluent with UV disinfection			
Parameter	Requirement*	100% coco filter	Coco and peat filter		
CBOD₅	≤ 15 mg/L	4 mg/L	2 mg/L		
TSS	≤ 15 mg/L	4 mg/L	2 mg/L		
Fecal coliforms	≤ 20 CFU/100 mL [†]	2 CFU/100 mL	2 CFU/100 mL		

ECOFLO

^{* 30-}day average.

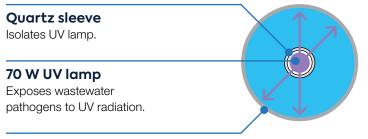
[†] Before photoreactivation.

UV disinfection (DiUV)



CLASSIC UV DISINFECTION

INTEGRATED OR SEPARATE TANK



RECOMMENDED INFLUENT QUALITY

Parameter	Level
Iron	< 0.3 mg/L (0.3 ppm)
Manganese	< 0.05 mg/L (0.05 ppm)
Water hardness	< 120 mg/L (7 gpg)

Stainless steel pipe

Holds wastewater for UV disinfection.

SELF-CLEANING UV DISINFECTION

SEPARATE TANK ONLY

Quartz sleeve

Holds wastewater for UV disinfection.

Stainless steel wiper blade

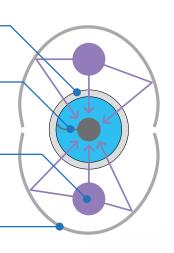
Cleans quartz sleeve six times per day.

108 W UV lamps

Expose wastewater pathogens to UV radiation.

Elliptical reflectors

Reflect UV radiation to optimize the treatment process.





Our self-cleaning UV disinfection unit will not be available after 2022.

Phosphorus removal (DpEC)



Without proper treatment, phosphorus in wastewater can cause harmful algae growth in lakes and rivers. Protect these sensitive areas with our phosphorus removal option.

Electrocoagulation unit Watertight sand filter Performs final **Reaction zone** wastewater treatment. Has two pairs of self-cleaning aluminum electrodes. Aluminum particles react with phosphorus in wastewater, transforming soluble phosphorus into solid compounds. Separation zone Clarifies wastewater. Solids return to the primary reactor for removal. Liquid wastewater flows to the sand filter for final treatment. Final discharge Discharges treated wastewater according to local regulations. **Primary reactor**

TREATMENT PERFORMANCE (BNQ)

Parameter	Requirement*	Phosphorus removal unit with sand filter
CBOD ₅	< 15 mg/L	1 mg/L
TSS	< 15 mg/L	2 mg/L
Total phosphorus	< 1 mg/L	0.04 mg/L
Fecal coliforms	≤ 200 CFU/100 mL	47 CFU/100 mL

Captures solids, clarifies wastewater,

and regulates flow to the electrocoagulation unit.

Components and accessories

SEPTIC TANKS

- up to 6,600 L total nominal capacity
- high-strength polyethylene

Refer to page 34 for technical information.



PUMPING STATIONS

- up to 255 L effective dosing volume
- high-strength polyethylene

Refer to page 35 for technical information.



PUMPS

- up to 0.5 hp
- reliable and durable

Refer to page 35 for technical information.



FLOW DIVIDERS

- pressurized or gravity flow
- two to 10 outlets



RISERS

• from 150 to 355 mm (6 to 14")



Advanced secondary and tertiary treatment combinations

					VATEC Y TREATMENTS		
	ECOFLO		Passive disinfection filter (FDi)	Integrated UV disinfection (DiUV)	UV disinfection (DiUV) in separate tank	Phosphorus removal (DpEC)	
Bedrooms	Hydraulic capacity	Model	Passive dis Filter (FDi)	Integrated UV disinfec	disir sepa	Phosph (DpEC)	
100% COCO FILTER			Pa iii	ī,	≥.≅	폭 Ö	
2	1,080 L/d	EC-2.8	~	>	~	×	
3	1,260 L/d	EC-3.4	~	~	~	×	
4	1,440 L/d	EC-3.8	~	~	~	×	
4	1,440 L/u	EC-4.1	~	~	~	×	
5	1,800 L/d	EC-5.0	~	×	~	×	
5 and 6	2,160 L/d	EC-5.7	~	×	~	×	
	2,810 L/d	EC-7.3	~	×	~	×	
6+	2,500 L/d	EC-6.5	~	×	~	×	
	3,240 L/d	EC-8.4	~	×	~	×	
COCO AND PEAT FILT	TER						
2	1,080 L/d	STB-500	~	×	~	~	
	1,000 L/u	ST-500	~	×	×	×	
3	1,260 L/d	STB-570	~	×	~	~	
4	1,440 L/d	STB-650	~	×	~	~	
	1,110 L/G	ST-650	~	×	×	×	
4+	1,620 L/d	STB-730	~	X	~	~	
1 T	1,020 L/U	ST-730	~	X	~	~	
5	1,860 L/d	STB-840	~	×	~	~	

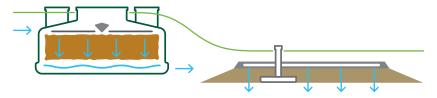
NEED HELP?

For help choosing the right Ecoflo biofilter model, tertiary treatments, and accessories, call our expert in your area. You will get free, professional advice to transform any challenge into a custom solution.

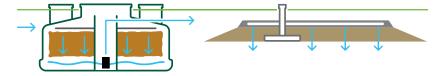
+1 800 632-6356

A range of products to meet your needs

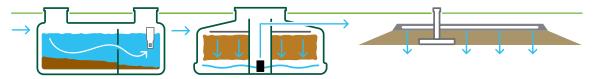
Polyethylene Ecoflo biofilter Pack model with a 100% coco filter and gravity discharge to a compact sand filter.



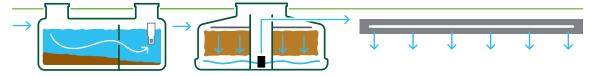
Polyethylene Ecoflo biofilter Pack model with a 100% coco filter and pumped discharge to a compact sand filter.



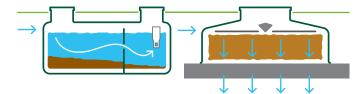
Polyethylene or concrete Ecoflo biofilter with a 100% coco filter and gravity or pumped discharge to a compact sand filter.



Polyethylene or concrete Ecoflo biofilter with a coco and peat filter and gravity or pumped discharge to a polishing field.

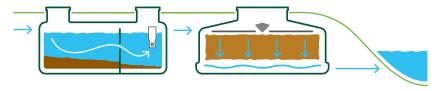


Fibreglass Ecoflo biofilter with a coco and peat filter and a polishing field under the tank.

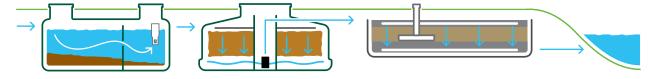


MAIN CONFIGURATIONS OFFERED

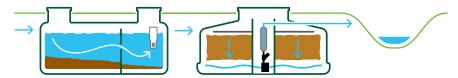
Ecoflo biofilter with a coco and peat filter and gravity or pumped discharge to a watercourse.



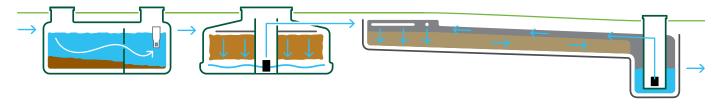
Polyethylene or concrete Ecoflo biofilter with a 100% coco filter and gravity or pumped discharge to a sand filter that sends effluent into a watercourse.



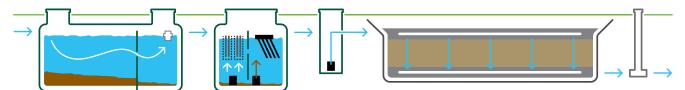
Polyethylene or concrete Ecoflo biofilter with a 100% coco filter and an integrated UV disinfection unit that pumps effluent into a ditch.



Ecoflo biofilter with a 100% coco or a coco and peat filter that sends effluent to a passive disinfection filter.



Phosphorus removal system with gravity or pumped discharge to a watertight sand filter.



Polyethylene • Pack

100% coco filter



	EC-2.8-P-G/P-PACK	EC-3.4-P-G/P-PACK	EC-4.1-P-G/P-PACK		
Number of bedrooms	2	3	4		
Hydraulic capacity	1,080 L/d	1,260 L/d	1,440 L/d		
Primary tank volume	3,000 L	3,600 L	4,750 L		
Length	3,120 mm (10' 3")	3,550 mm (11' 8")	4,050 mm (13' 4")		
Width		2,480 mm (8' 2")			
Height Includes 300 mm (12") of risers		1,770 mm (5' 9-3/4")			
Inlet height of primary tank from bottom	1,285 mm (4' 2-1/2")				
Gravity water outlet height	9 44 mm (1-3/4")				
Pumped water outlet height 😜		1,140 mm (3' 9")			
Riser height allowed		150 mm (6")			
Weight Includes internal components and coco filter	760 kg (1,675 lb) 850 kg (1,870 lb) 950 kg (2,090 lb)				
Built-in effective volume available for dosing Pumped discharge models only	95 L 115 L 135 L		135 L		
Maximum dosing volume	600 L 680 L 757 L				
Retention volume Between bottom of filtering medium and base of tank	850 L 980 L 1,090 L		1,090 L		
Maximum pumping distances	Refer to the table below				

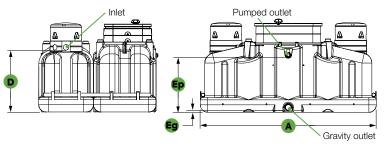
Water inlet

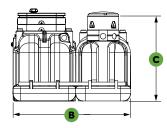
Ø 100 mm (4") nominal

Gravity water outlet Ø 100 mm (4") nominal

Pumped water outlet

Ø 38 mm (1-1/2") or Ø 25 mm (1") nominal





MAXIMUM PUMPING DISTANCES

DISTANCES	Water head					
	7.5 m (25')	6 m (20')	4.5 m (15')	3 m (10')	1.5 m (5')	
Maximum length Ø 25 mm (1") pipe	7.5 m (25')	18 m (60')	21 m (70')	24 m (80')	27 m (90')	
Maximum length Ø 38 mm (1-1/2") pipe*	30 m	(100')	60 m (200')			

^{*} Excluding concrete models 2.8 and 6.5.

Polyethylene

100% coco filter



	EC-2.8-P-G/P	EC-3.4-P-G/P	EC-4.1-P-G/P		
Number of bedrooms	2	3	4		
Hydraulic capacity	1,080 L/d	1,260 L/d	1,440 L/d		
Length	3,120 mm (10' 3")	3,550 mm (11' 8")	4,050 mm (13' 4")		
Width		1,280 mm (4' 2")			
Height Includes 300 mm (12") of risers		1,770 mm (5' 9-1/2")			
Inlet height from bottom		1,230 mm (4' 1/2")			
Gravity water outlet height	44 mm (1-3/4")				
Pumped water outlet height [p]	1,140 mm (3' 9")				
Riser height allowed		150 mm (6")			
Weight Includes internal components and coco filter	560 kg (1,235 lb) 610 kg (1,345 lb) 660 kg (1,455 lb				
Built-in effective volume available for dosing Pumped discharge models only	95 L	115 L	135 L		
Maximum dosing volume	600 L 680 L 757 L				
Retention volume Between bottom of filtering medium and base of tank	850 L 980 L 1,090 L				
Maximum pumping distances	Refer to the table on page 22				

Water inlet

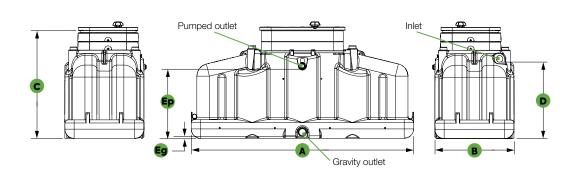
Ø 100 mm (4") nominal

Gravity water outlet

Ø 100 mm (4") nominal

Pumped water outlet

Ø 38 mm (1-1/2") or Ø 25 mm (1") nominal



Polyethylene

100% coco or coco and peat filter



	100% coco filter			
	EC-5.7-P-G/P EC-7.3-P-G/P			
Number of bedrooms	5 and 6	6+		
Hydraulic capacity	2,160 L/d	2,810 L/d		

	Coco and peat filter		
	STB-570P/PR STB-730P/PR		
Number of bedrooms	3	4+	
Hydraulic capacity	1,260 L/d	1,620 L/d	

Length	3,380 mm (11' 1")	4,130 mm (13' 7")	
Width	1,840 mm (6' 1/2")	2,050 mm (6' 9")	
Height C	1,850 mm (6' 1")		
Inlet height from bottom	1,260 m	m (4' 2")	
Gravity water outlet height	76 mm (3")		
Pumped water outlet height	1,240 mm (4' 1")		
Riser height allowed	No additional risers allowed		
Weight Includes internal components and coco filter	1,200 kg (2,640 lb)	1,415 kg (3,120 lb)	
Dosing volume Pumped discharge models only	115 L	150 L	
Retention volume Between bottom of filtering medium and base of tank	500 L	610 L	
Maximum pumping distances	Refer to the table on page 22		

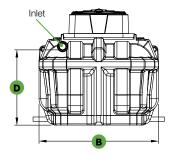
Water inlet

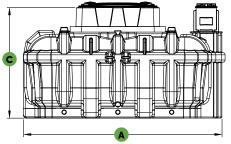
Ø 100 mm (4") nominal

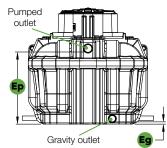
Gravity water outlet Ø 100 mm (4") nominal

Pumped water outlet

Coco: 25 mm (1") or 38 mm (1-1/2") Coco and peat: 25 mm (1")







Concrete

100% coco filter



	EC-2.8-C	EC-3.4-C	EC-3.8-C
Number of bedrooms	2	3	4
Hydraulic capacity	1,080 L/d	1,260 L/d	1,440 L/d
Length	3,050 mm (10')	3,600 mm (11' 10")	3,975 mm (13')
Width		1,285 mm (4' 3")	
Height C		1,802 mm (5' 11")	
Inlet height from bottom		1,210 mm (4')	
Gravity water outlet height	121 mm (4-3/4")		
Pumped water outlet height	1,168 mm (3' 10")		
Riser height allowed		200 mm (8")	
Weight Includes tank, upper slab, internal components, and filtering medium	3,900 kg (8,690 lb) 4,545 kg (10,000 lb) 5,000 kg (11,000 lb)		
Dosing volume Pumped discharge models only	105 L 130 L 145 L		
Retention volume Between bottom of filtering medium and base of tank	450 L	550 L	610 L
Maximum pumping distances	Refer to the table on page 22		

Water inlet

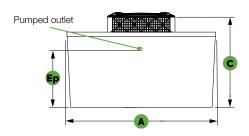
Ø 100 mm (4") nominal

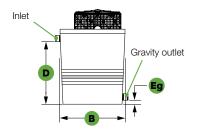
Gravity water outlet

Ø 100 mm (4") nominal

Pumped water outlet

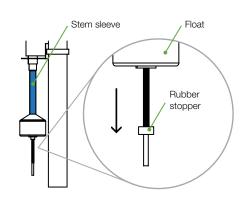
Ø 38 mm (1-1/2") nominal





ON/OFF FLOAT ADJUSTMENTS

Ecoflo biofilter model	Distance	Downward adjustment to rubber stopper
	0 to 18 m (0 to 60')	None (factory setting)
EC-2.8	18 to 30 m (60 to 100')	7 mm (1/4")
2 2001001113	30 m (100') or more	Distance not covered
	0 to 21 m (0 to 70')	None (factory setting)
EC 24/29/41	21 to 40 m (70 to 130') 7 mm (1/4")	
EC-3.4/3.8/4.1 3 to 4 bedrooms	40 to 52 m (130 to 170')	13 mm (1/2")
	52 to 61 m (170 to 200')	13 mm (1/2") and cut 6 mm (1/4") from the tube



Concrete

100% coco or coco and peat filter



	100% coco filter		
	EC-5.0-C-P		
Number of bedrooms	5	6+	6+
Hydraulic capacity	1,800 L/d 2,500 L/d 3,240 L/d		

	Coco and peat filter			
	STB-500B/BR STB-650B/BR STB-840B/BR			
Number of bedrooms	2	4	5	
Hydraulic capacity	1,260 L/d 1,440 L/d 1,865 L/d			

Length	2,920 mm (9' 7")	3,800 mm (12' 6")	4,910 mm (16' 2")
Width	1,960 mm (6' 5")	1,960 mm (6' 5")	2,100 mm (6' 11")
Height C	1,870 mm (6' 2")	1,820 mm (6')	2,025 mm (6' 8")
Inlet height from bottom	1,300 mm (4' 3")	1,250 mm (4' 1")	1,430 mm (4' 8")
Gravity water outlet height	200 mm (8")	150 mm (6")	150 mm (6")
Pumped water outlet height	1,390 mm (4' 7")	1,340 mm (4' 5")	1,495 mm (4' 10")
Riser height allowed	200 mm (8")		
Tank weight	3,630 kg (8,000 lb)	4,990 kg (11,000 lb)	6,850 kg (15,100 lb)
Tank and upper slab weight	5,220 kg (11,500 lb)	6,805 kg (15,000 lb)	9,665 kg (21,265 lb)
Tank and filtering medium weight	3,990 kg (8,790 lb)	5,450 kg (12,020 lb)	7,300 kg (16,100 lb)
Total weight Includes tank, upper slab, internal components, and filtering medium	5,575 kg (12,290 lb)	7,270 kg (16,020 lb)	10,125 kg (22,320 lb)
Dosing volume Pumped discharge models only	160 L	200 L	500 L
Retention volume Between bottom of filtering medium and base of tank	430 L	545 L	2,000 L
Maximum pumping distances	Refer to the table on page 22		

Water inlet

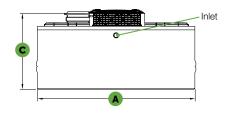
Ø 100 mm (4") nominal

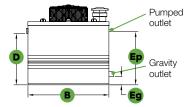
Gravity water outlet

Ø 100 mm (4") nominal

Pumped water outlet

Ø 25 mm (1") nominal





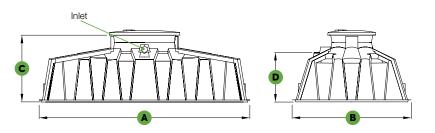
Fibreglass

Coco and peat filter



	ST-500	ST-650		
Number of bedrooms	2	4		
Hydraulic capacity	1,080 L/d	1,440 L/d		
Length	3,345 mm (11') 4,175 mm (13' 8")			
Width	2,361 mm (7' 9")			
Height C	1,320 mm (4' 4")			
Inlet height from bottom	970 mm (3' 2")			
Riser height allowed	No additional risers allowed			
Weight	115 kg (250 lb) 135 kg (300 lb)			

Water inlet
Ø 100 mm (4") nominal

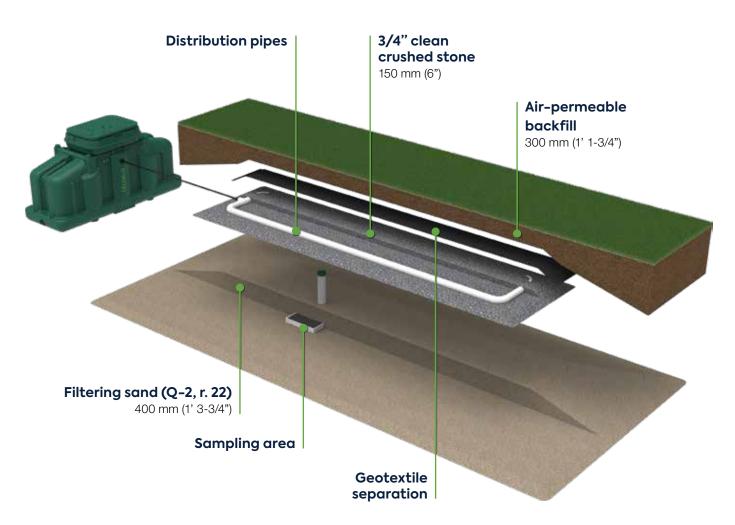


Compact sand filter



Filtering sand

For models with a 100% coco filter



MINIMUM SURFACE AREA

With a maximum hydraulic load of 150 L/m² per day

Bedrooms	Daily flow	Minimum surface
2	1,080 L/d	7.2 m ²
3	1,260 L/d	8.4 m ²
4	1,440 L/d	9.6 m ²
5	1,800 L/d	12 m²
6	2,160 L/d	14.4 m ²
6+	3,240 L/d	21.6 m ²

SAND SPECIFICATIONS

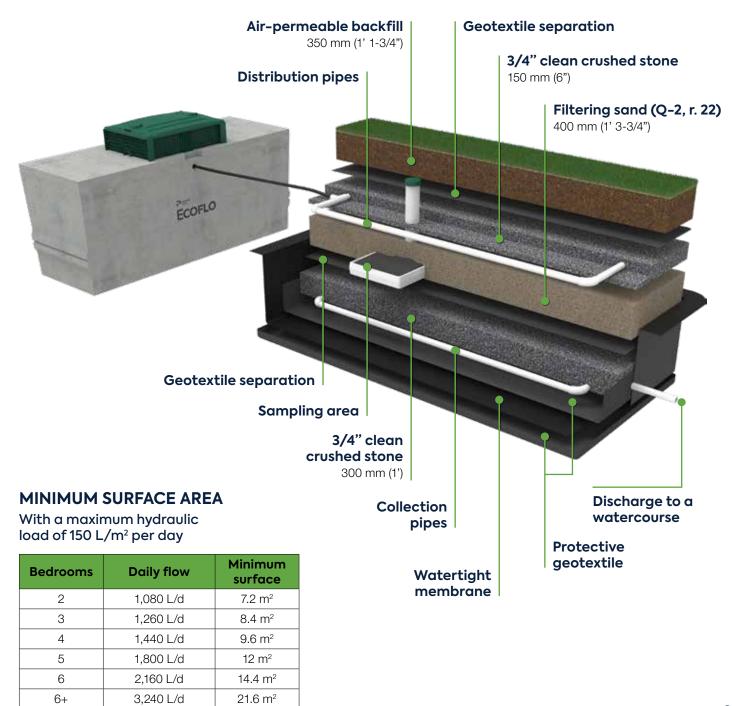
Q-2, r. 22

Parameter	Specification
Effective diameter (D ₁₀)	Between 0.25 and 1 mm
Uniformity coefficient (C _∪)	≤ 4.5
Particles < 80 µm	< 3%
Particles > 2.5 µm	< 20%

Sand filter discharging into a watercourse

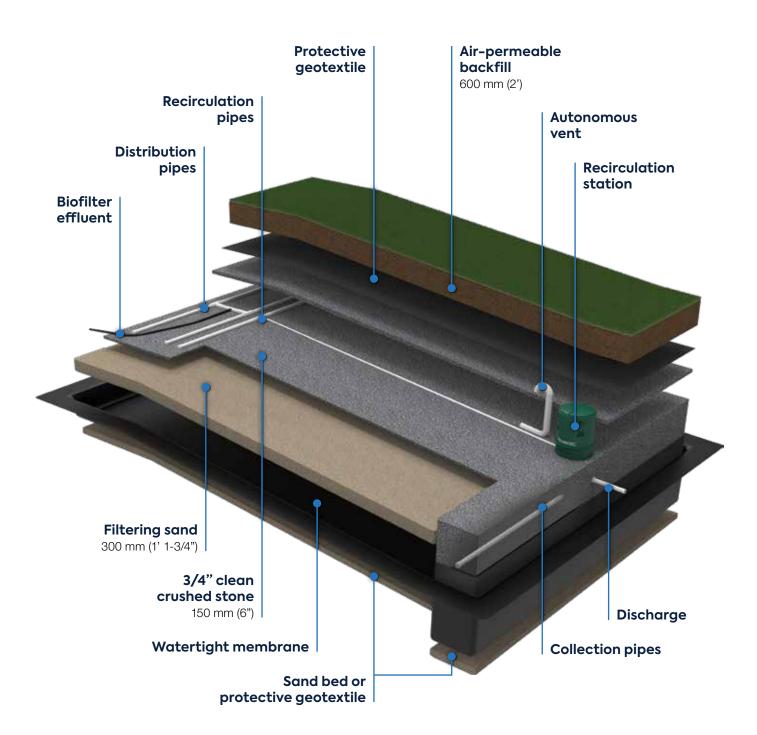
Filtering sand

For models with a 100% coco filter



Passive disinfection filter (FDi)





RECOMMENDED WIDTHS

Daduasus	Hydraulic		width	
bearooms	Bedrooms capacity	100% coco filter	Coco and peat filter	
≤ 2	1,080 L/d	5.4 m (17' 8")	4.8 m (15' 9")	
3	1,260 L/d	6.3 m (20' 8")	5.6 m (18' 4")	
4	1,440 L/d	7.2 m (23' 7")	6.4 m (21')	
4+	1,620 L/d	8.1 m (26' 7")	7.2 m (23' 7")	
5	1,800 L/d	9 m (29' 6")	8 m (26' 3")	
6	2,160 L/d	2 sections of 5.4 m (17' 8")	2 sections of 4.8 m (15' 9")	
_	3,240 L/d	2 sections of 8.1 m (26' 7")	2 sections of 7.2 m (23' 7")	

MINIMUM QUANTITIES OF MATERIALS

Bedrooms	100% coco filter		Coco and peat filter	
Bedrooms	3/4" crushed stone	Filtering sand	3/4" crushed stone	Filtering sand
≤ 2	18,000 kg (18 t)	30,000 kg (30 t)	16,000 kg (16 t)	27,000 kg (27 t)
3	19,000 kg (19 t)	35,000 kg (35 t)	17,000 kg (17 t)	32,000 kg (32 t)
4	20,000 kg (20 t)	40,000 kg (40 t)	18,000 kg (18 t)	36,000 kg (36 t)
5	33,000 kg (33 t)	51,000 kg (51 t)	30,000 kg (30 t)	46,000 kg (46 t)
6	36,000 kg (36 t)	59,000 kg (59 t)	32,000 kg (32 t)	54,000 kg (54 t)

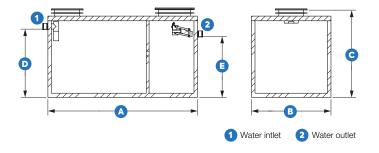
REQUIRED SAND SPECIFICATIONS

Parameter	Specification			
Effective diameter (D ₁₀)	Between 0.15 and 0.45 mm			
Uniformity coefficient (C _∪)	≤ 5			
Particles < 80 μm	< 4%			
Particles > 2.5 mm	< 20%			

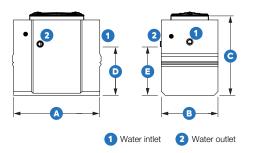
Phosphorus removal (DpEC)

	Polyethylene primary reactor (PRT-660P) Concrete primary reactor (PRT-660B)		Electrocoagulation unit		
Length	3,965 mm (13')	3,200 mm (10' 6")	1,900 mm (6' 2-3/4")		
Width B	1,330 mm (4' 4-3/8")	1,700 mm (5' 7")	1,250 mm (4' 1-1/4")		
Height G	1,818 mm (5' 11-5/8")	1,896 mm (6' 2-5/8")	1,880 mm (6' 2")		
Inlet height D	1,430 mm (4' 8-1/4")	1,462 mm (4' 9-5/8")	1,222 mm (4' 1/8")		
Outlet height	1,270 mm (4' 2")	1,305 mm (4' 3")	1,140 mm (3' 8-7/8")		
Weight	325 kg (717 lb)	5,370 kg (11,840 lb)	250 kg (550 lb)		

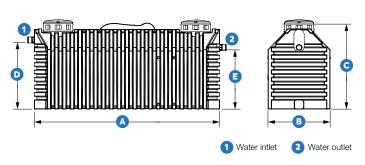
Concrete primary reactor



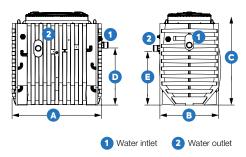
Concrete electrocoagulation unit



Polyethylene primary reactor



Polyethylene electrocoagulation unit



Water inlet

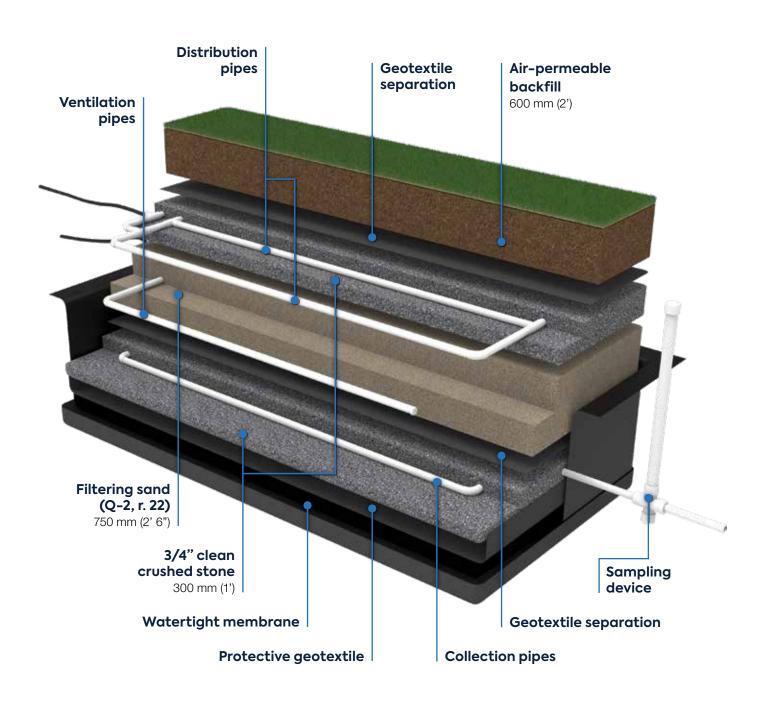
Ø 100 mm (4") nominal

Water outlet

Ø 100 mm (4") nominal

Watertight sand filter

For phosphorus removal

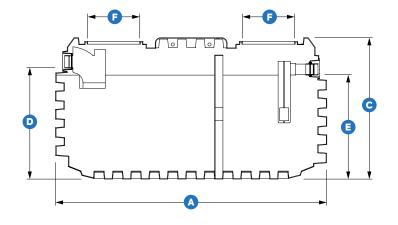


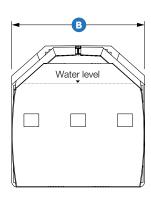
Septic and holding tanks



	Septic tank with effluent filter							Holding tank*	
	PST-280	PST-340	PST-390	PST-440	PST-500	PST-660	PHT-390	PHT-660	
		3	4	5			Year-round occupancy		
Bedrooms	2				6		1 and 2	3 to 6	
							Seasonal occupancy		
							1 to 4	5 and 6	
Total nominal capacity	2,800 L	3,400 L	3,900 L	4,400 L	4,800 L	6,650 L	3,900 L	6,650 L	
Liquid capacity	2,260 L	3,000 L	3,300 L	3,700 L	4,100 L	5,800 L	3,450 L	5,900 L	
Length A	2,495 mm	3,035 mm	3,320 mm	3,777 mm	2,920 mm	3,965 mm	3,320 mm	3,965 mm	
- J	(8' 2")	(9' 11-1/2")	(10' 10-1/2")	(12' 4-3/4")	(9' 7")	(13')	(10' 10-1/2")	(13')	
Width B		1,250 mm	(4' 1-1/4")		1,330 mm (4' 4-3/8")		1,250 mm	1,330 mm	
						(4' 1-1/4") 1.490 mm	(4' 4-3/8") 1.890 mm		
Height G		1,330 mm	(4' 4-3/8")		1,720 mm (5' 7-3/4")		(4' 10-5/8")	(6' 2-3/8")	
Inlet	1,055 mm (3' 5-1/2") 1,400 mm (4' 7-1/8")				4400 (41.7.4/01)		1,055 mm	1,400 mm	
height					(3' 5-1/2")	(4' 7-1/8")			
Outlet height		980 mm	(3' 2-1/2")		1,320 mm (4' 4")		_		
Openings diameter	470 mm (1' 6-1/2")								
Weight	160 kg	180 kg	190 kg	210 kg	265 kg	325 kg	210 kg	350 kg	
	(353 lb)	(397 lb)	(419 lb)	(463 lb)	(584 lb)	(717 lb)	(463 lb)	(772 lb)	
Certification	ertification BNQ 3680-905					NQ 3682-901			

^{*} Certified for certain applications by Health Canada's Health Products and Food Branch.





Pumping stations

		PSA-240	PSA-240H			
Pump		120 V				
Float		On/off pump switch and alarm switch				
Length of base	A	950 mm (3' 1-1/2")				
Width of base	В	865 mm (2' 10")				
Height G		1,270 mm (4' 2")	1,625 mm (5' 4")			
Inlet height	D	635 mm (2' 1")	1,060 mm (3' 5-3/4")			
Outlet height	(3)	1,015 mm (3' 4")				
Riser height allowed		710 mm (2' 4")				
Weight		50 kg (110 lb)	56 kg (123 lb)			
Effective dosing volume		150 L	255 L			
Total volume At water inlet level		240 L	400 L			

Water inlet

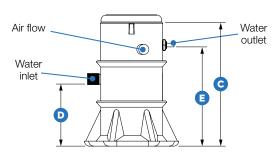
Ø 100 mm (4") nominal

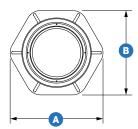
Water outlet

Ø 38 mm (1-1/2") or Ø 50 mm (2") nominal

Air flow

Ø 100 mm (4") nominal





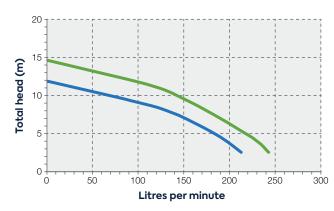
MAXIMUM PUMPING DISTANCES

	Pipe length between pumping station and purification component								
Ø 38 mm (1-1/2") nominal	6 m (20')	12 m (40')	18 m (60')	24 m (80')	30 m (100')	36 m (120')	42 m (140')	48 m (160')	
	Wire length for on/off float								
	100 mm (4")*		125 mm (5")	150 mm (6")	175 mm (7")	200 mm (8")†	225 mm (9")†	250 mm (10")†	

^{*} The float is pre-adjusted to this length in the factory.

Pumps

PERFORMANCE CURVE





Legend

- Champion 0.5 hp pump (with Ecoflo biofilter)
- Champion 0.4 hp pump (with integrated DiUV)
 6.6 A, 1 phase, 60 Hz, 115 V

[†] Vertically move the alarm float 50 mm (2") higher than its original location on the float shaft. Maintain the same rope length of 75 mm (3").



Contact us

SALES AND SERVICES

+1800632-6356 info.ptwe.na@premiertech.com

ORDERS

+1 800 632-6356, ext. 16733 orders.ptwe.na@premiertech.com

INSTALLATION SUPPORT

+1 800 632-6356, ext. 17799 support.ptwe.na@premiertech.com

CREDIT

+1800632-6356, ext.16034 credit.ptwe.na@premiertech.com

Making a difference for water and the environment

At Premier Tech, People and Technologies connect in lasting, transformative ways, giving life to products and services that help feed, protect, and improve our world.

Our team of experts constantly innovates, redefining what is possible through effective, efficient, and sustainable solutions. Driven by a shared passion, we are committed to protecting our resources for the future.



PT Water and Environment

+1 800 632-6356 info.ptwe.na@premiertech.com PT-WaterEnvironment.com



The information contained in this document was up-to-date and consistent with the information available at the time of publication. Premier Tech Ltd. makes no warranties or representations as to its accuracy. Because of its continuous improvement policy, Premier Tech Ltd. and its affiliated companies reserve the right to change and/or discontinue the manufacture of any product and/or modify technical data and prices, for any reason whatsoever and at its sole discretion, without further notice and without liability to anyone in this regard. ECOFLO®, REWATEC™, PREMIER TECH®, and PREMIER TECH & DESIGN™ are trademarks of Premier Tech Ltd. or its affiliates. Ecoflo® is protected under patents: CA2499637; US7097768; ES2285173; EP1539325 (BE, FR). Notice issued on 2019-01-11. Reference: 3685. The phosphorus removal unit (DpEC) is protected under patent US9216918. Notice issued on 2019-01-11. Reference: O488. For current data regarding all patent application(s) and patent(s) for this product or any part thereof, consult the website patentmarking,premiertech.com.